ShoreTel IP Phone 480/480g Quick Reference

PHONE OPERATION

Place Calls

Use the speakerphone or a headset



Conference

Use the Directory

Make a conference call

Make a call from History

Use the Intercom (through Directory)

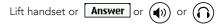


Confer


Consult

Answer Calls

Answer a call



Send a call to voicemail



Divert an incoming call



Adjust volume of handset, headset, or speakerphone when off hook; adjust ringer volume when on hook



Pickup + Ext.

Answer call waiting (incoming call)

Press green blinking call appearance button or **Answer**

Pick up a call for another extension

Interact with Calls

Mute a call



Place a call on hold

or press call appearance button

Take a call off hold

or press orange blinking call appearance button

Transfer a call

Merge calls into a conference call

Merge

Park a call on another extension

Park + Ext.

Unpark a call

Unpark + Ext.

VOICEMAIL

Check visual voicemail

Log in to voicemail main menu

Log in from another extension

EXTENSION ASSIGNMENT

Using Phone Interface

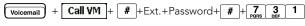
Assign ext. to Available or Anonymous phone

Unassign extension

Assign your ext. to an assigned phone

Using Voicemail System

Change ext. assignment



Unassign extension

CUSTOMIZE YOUR PHONE

Select a ringtone



Change availability



Change avail. state and call forwarding





Change automatic off-hook setting





Change time zone


- Unassign

Unassian

OK

OK

Log in or out of workgroup



TROUBLESHOOTING

View phone information

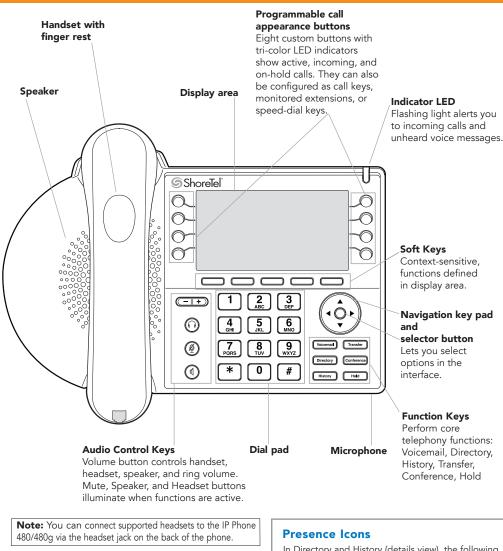
Reboot your phone



Note: For details about using the phone, see the ShoreTel IP Phone 480/480g User Guide.



ShoreTel IP Phone 480/480g Quick Reference



GUIDE TO STATUS ICONS

Main Display





Logged in to Workgroup, in Wrap-Up

Logged out of Workgroup

Available

In a Meeting or Do not Disturb

Custom

Call Appearance

Idle, On Hook

Off Hook, Dialing

Inactive / Do Not Disturb

Incoming Call

Connected Call

Connected Conference Call

On Hold Locally

On Hold Remotely

Speed Dial Extension

Speed Dial Extension with DND

Call is being recorded

Whisper mute is active

Missed Calls

Logged in to Workgroup

Out of Office

Vacation

Visual Voicemail

locally

Monitored Extension

Unheard Messages

Monitored extension

Monitored extension, DND

Unheard Messages and DND

On a Conference Call

Monitored extension in a

Connected call and incoming call

connected call and call answered

Monitored extension on hold

and call answered locally

Monitored extension in a connected call with a call on hold

Urgent

QO Message

Message with return receipt

Q☐ Private message

Broadcast message

Broadcast message with return receipt requested

Private broadcast message

Private broadcast message with return receipt requested

Private message with return receipt requested

In Directory and History (details view), the following icons indicate a person's current phone status:



Available



Custom availability state



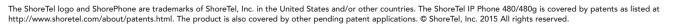
On hold or has a call parked



Do not disturb



On a Call



Not Disturb

GUIDE TO LEDS

Blinking Green: Incoming call

help you determine call appearance status:

ightharpoonup Blinking Orange: On hold or call parked

party (applies to BCA and Extension Monitor)

Your ShoreTel 480/480g IP phone provides color cues to

Steady Green: Phone is in use (dialing or off hook)

Osteady Orange: Extension's availability state set to Do

• Steady Red: Monitored extension is in use by other